Performance You Can Trust









Cleaning is a big responsibility. The cleaning industry is compelled to drive higher quality, consistent cleaning standards to keep our employees, customers and the public safe. Delivering on today's demands and overcoming complex challenges requires professional cleaning solutions that deliver performance you can trust.

Three core values are at the centre of all Numatic product development and manufacturing... Innovation, Quality and Price. These values help us to increase productivity, cleaning standards and meet the demands of all industries, right across the globe.

Numatic

Numate

Built to Last V

 $\langle \mathbf{x} \rangle$ Efficiency

Serviceability







Building on Sustainability

Built to Last

Our products are built to last with tried, tested and trusted designs, ongoing innovations, and a commitment to developing sustainable cleaning solutions.

Efficiency

We ensure our products are the most efficient for every user; from water and detergent usage to electricity consumption. We also provide online training for help and support.

Serviceability

Our products are designed to be easily and economically serviced throughout their lifetime. Not only this, but we can still service and provide replacement parts for every product we have ever made.

Recycling

We are committed to developing products using high-quality, recycled plastic. Right from the initial design, our products are manufactured to be easily recycled at the end of their life.

Disposal

We have worked hard to ensure zero waste goes to landfill and since 2017 we have achieved this. Anything that cannot be recycled is incinerated.

Why ReFlo Technology?

Our ReFlo range is engineered from the highest quality, recycled plastic, using our innovative, environmentally sustainable ReFlo Technology. ReFlo Technology uses post-industrial plastics from the automotive industry, which are diverted from landfill or incineration.





We recognise the need and demand for sustainable cleaning solutions, without compromising productivity or quality.



TECHOO

New Productivity

We continually adapt, develop and streamline our products and processes to ensure optimum **cleaning productivity**. New to the range...

PBT230NX

NEW NX300 **Pro Cordless Battery**

The new NX300 Pro Cordless delivers professional level cordless performance to a versatile and expanding range. Quicker, safer and more convenient, switching to Pro Cordless raises productivity levels, saving time and money.

Power Driving Productivity

05 Z

• 36V Lithium Power

- Fast Charge
- One Fits All Battery

Enhanced Cell Performance Premium Tier-1 cell technology with high-quality welded Nickel

built-in battery status and health check safety system.

power rails Longer Lifecycle Greater than 2500 cycles with

NBV190NX

PRO CORDLESS RANGE

TTB1840NX

NBV190NX / NBV240NX / PBT230NX

Combining total cordless freedom with powerful and professional cleaning results, maximising cleaning productivity and delivering the results you need without compromise.

RSB150NX

Safe and unobtrusive cleaning with enhanced user comfort, maximum cleaning productivity and unrivalled cleaning results.

TTB1840NX

Compact, cordless and convenient cleaning with the performance of a much bigger machine for clean, dry, hygienic and safe floors in minutes.



Numatic X-Change The NX300 battery packs can be used across the growing Pro Cordless Range.

RSB150NX

NBV240NX



HomeCare 6-13

The familiar faces of Henry and Friends bring reliability, guality and professional cleaning to every home.

CleanCare 14-25

Quality and cleaning innovation from the world's most popular, professional vacuum. CleanCare brings power, performance and reliability to our commercial cleaning product range.

ProCare 26-31

Providing performance you can trust, delivering enhanced filtration where it is needed most. Advanced, professional cleaning for the collection and control of dust and hazardous substances.

FloorCare 32-39

Providing professional cleaning results in even the most demanding environments, with innovative, reliable and effective floorcare solutions.

VersaCare 40-59

Versatility, innovation and quality are at the core of our janitorial cleaning systems. Attention to detail and practical engineering ensure complete customer satisfaction in function, operation and convenience.

Ease of Use

Easy-reach carry handle and

quick-release button for fuss-free battery change and charging.















HomeCare

HomeCare The Face of Professional Cleaning

- ✓ More than 14 million made and most still in use today
- ✓ Independently rated the UK's most reliable vacuum brand

-

- ✓ Built to last
- ✓ Powerful cleaning
- ✓ Energy efficient

HomeCare

HomeCare Range	8-9
Henry / Hetty SprayMop	9
Hi-Line Range	10
Henry HepaFlo Bags	11
HomeCare Accessories	11-13



Henry Range



Henry HVR160 Carpets, hard-floors, cars, stairs, DIY

- Handy on-board tool storage
 Emptying with no dust and no mess
 320x340x345mm (WxLxH)

CAPACITY (L)	6.0	WEIGHT (KG)	7.5
POWER CORD (M)	10.0	POWER (Volts AC/Hz)	230 / 50/60
MOTOR (W)	620	CLEANING RANGE (M)	26.1
SUCTION H2O (MM)	2300	KIT (See page 11)	AS0
SUCTION H ₂ O (MM)	2300	KIT (See page 11)	AS0





Henry HVR160 ECO

- Our highest efficiency motor yet
- 30% reduction in energy consumption
 Powerful EcoBrush for stubborn dust, dirt and pet hair
- 320x340x345mm (WxLxH)

CAPACITY (L)	6.0	WEIGHT (KG)	7.7
POWER CORD (M)	10.0	POWER (Volts AC/Hz)	230 / 50/60
MOTOR (W)	420	CLEANING RANGE (M)	26.1
SUCTION H2O (MM)	1750	KIT (See page 12)	HS1



Hetty HET160

- · Carpets, hard-floors, cars, stairs, DIY
- Handy on-board tool storage
 Emptying with no dust and no mess
 320x340x345mm (WxLxH)

CAPACITY (L)	6.0	WEIGHT (KG)	7.5
POWER CORD (M)	10.0	POWER (Volts AC/Hz)	230 / 50/60
MOTOR (W)	620	CLEANING RANGE (M)	26.1
SUCTION H2O (MM)	2300	KIT (See page 11)	AS0



Hetty HET160 ECO

- Our highest efficiency motor yet
- 30% reduction in energy consumption Powerful EcoBrush for stubborn dust, dirt and pet hair


	i oworia Ecobracii or stabborn adot, ant ana p	0	110
•	320x340x345mm (WxLxH)		

CAPACITY (L)	6.0	WEIGHT (KG)	7.7
POWER CORD (M)	10.0	POWER (Volts AC/Hz)	230 / 50/60
MOTOR (W)	420	CLEANING RANGE (M)	26.1
SUCTION H2O (MM)	1750	KIT (See page 12)	HS1



All the features of the Henry you know and love, plus even more handy tools.

AiroBrush270





Henry Xtra HVX160

- Powerful AiroBrush270 for carpets
 Specialist Hard Floor Tool A tool for every job
- · Handy on-board tool storage • Emptying with no dust and no mess
- 320x340x345mm (WxLxH)

	`	,	
CAPACITY (L)	6.0	WEIGHT (KG)	7.5
POWER CORD (M)	10.0	POWER (Volts AC/Hz)	230 / 50/60
MOTOR (W)	620	CLEANING RANGE (M)	26.1
SUCTION H2O (MM)	2300	KIT (See page 12)	XS0

Independently rated the **UK's most** reliable vacuum brand

Henry & Hetty Eco

30%

Equipped with our highest efficiency motor yet, delivering a 30% reduction in energy consumption.





Henry Petcare HPC160 Powerful AiroBrush270 for stubborn pet

- Compact AiroBrush140 tackles pet hairs on the stairs, sofa and in the car
- Odour-reducing MicroFresh Filter
- Carpets, hard-floors, cars, stairs, DIY
- · Emptying with no dust and no mess

• 320x340x345m	m (WxL	_xH)	
CAPACITY (L)	6.0	WEIGHT (KG)	7.5
POWER CORD (M)	10.0	POWER (Volts AC/Hz)	230 / 50/60
MOTOR (W)	620	CLEANING RANGE (M)	26.1
SUCTION H2O (MM)	2300	KIT (See page 12)	HS0





Henry Allergy HVA160

- High-performance Combi Floor Tool
 Specialist FreeFlo Hard Floor Tool
- Advanced, 3-stage HEPA filtration
- Handy on-board tool storage
- Emptying with no dust, no mess, no allergens
 320x340x345mm (WxLxH)

CAPACITY (L)	6.0	WEIGHT (KG)	7.7
POWER CORD (M)	10.0	POWER (Volts AC/Hz)	230 / 50/60
MOTOR (W)	620	CLEANING RANGE (M)	26.1
SUCTION H2O (MM)	2300	KIT (See page 11)	AS9

Henry Cordless HVB160 1 & 2 Battery • Power boost for more demanding clean-ups • 3.5hr quick charge • Handy on-board tool storage • Emptying with no dust and no mess • 320x340x320mm (WxLxH)					
CAPACITY (L)	6.0	WEIGHT (KG)	6.4		
MOTOR (W)	250	RUNTIME 1 BATTERY (MIN) RUNTIME 2 BATTERY (MIN)	Hi 20 / Lo 30 Hi 40 / Lo 60		
SUCTION H2O (MM)	1200	POWER (Lithium Bat. Volts)	36		
CHARGE TIME (HRS)	3.5	KIT (See page 13)	AS29E		



WET Extracti(JPHOLSTEF

Henry Wash HVW370 Shampoo carpets, clean hard-floors

- Valet the car, refresh the sofa Emergency clean-ups and DIY
- 360x370x510mm (WxLxH)

Cł PC

5.0/9.0	WEIGHT (KG)	10.6
10.0	POWER (Volts AC/Hz)	230 / 50/60
1000	CLEANING RANGE (M)	26.0
2400	KIT (See page 13)	AH6
	10.0 1000	5.0 / 9.0 WEIGHT (KG) 10.0 POWER (Volts AC/Hz) 1000 CLEANING RANGE (M) 2400 KIT (See page 13)

CAPACITY (L) DRY / WET	15.0/9.0	۱
POWER CORD (M)	10.0	1
MOTOR (W)	1000	(
SUCTION H2O (MM)	2400	1

360x370x510mm (WxLxH)

George GVE370

Henry & Hetty SprayMop

Featuring an easy-fit, high-efficiency BluTec mop pad, foot or hand-operated liquid dispenser and swivel design, the Henry and Hetty SprayMop makes hard-floor cleaning quick and easy. When you've finished, simply slip-off the mop pad and pop in the wash with your next load of laundry, ready to use again and again.

Perfect All-rounder **Swivel Design** Easy-fit Mop Pads **On-board Liquid Dispenser** 🖌 Use Again and Again



HomeCare





Charles Wet&Dry CVC370

- · Versatile wet and dry toolkit Blocked sinks, showers, household leaks, spills,
- DIY, car, home

•	360x37	0x51	0mm	(WxLxH)	

CAPACITY (L) DRY / WET	15.0 / 9.0	WEIGHT (KG)	9.0
POWER CORD (M)	10.0	POWER (Volts AC/Hz)	230 / 50/60
MOTOR (W)	1000	CLEANING RANGE (M)	26.8
SUCTION H2O (MM)	2400	KIT (See page 13)	A21A



• 4-in-one wet, dry, extraction and upholstery Revive carpets, clean hard-floors, refresh the sofa, valet the car, suck-up spills and even unblock the sink

EIGHT (KG)	11.2
OWER (Volts AC/Hz)	230 / 50/60
EANING RANGE (M)	26.8
T (See page 13)	A26A





Hi-Line Range



Henry HVR170

- Versatile toolkit · Carpets, hard-floors, cars, stairs, DIY
- Handy on-board tool storage
 Emptying with no dust and no mess

 360x370x390mm (WxLxH) 						
CAPACITY (L)	7.2	WEIGHT (KG)	8.0			
POWER CORD (M)	10.0	POWER (Volts AC/Hz)	230 / 50/6			

	CAPACITY (L)	7.2	WEIGHT (KG)	8.0	
	POWER CORD (M)	10.0	POWER (Volts AC/Hz)	230 / 50/60	
	MOTOR (W)	620	CLEANING RANGE (M)	26.4	
	SUCTION H ² O (MM)	2300	KIT (See page 11)	AS0	

LIGHTAV



Henry Original The original 200 series, a trusted and familiar face on the outside with the latest innovation inside.

Henry HVR200

Versatile toolkit

- · Carpets, hard-floors, cars, stairs, DIY Handy on-board tool storage
- Emptying with no dust and no mess
- 340x360x370mm (WxLxH)

l	CAPACITY (L)	9.0	WEIGHT (KG)	8.0
	POWER CORD (M)	10.0	POWER (Volts AC/Hz)	230 / 50/60
	MOTOR (W)	620	CLEANING RANGE (M)	26.4
	SUCTION H ² O (MM)	2300	KIT (See page 11)	AS0



Henry HVR170 HEPA

- Versatile toolkit
 Carpets, hard-floors, cars, stairs, DIY
- Certified HEPA13 filtration down to 0.3 microns
- at 99.97% efficiency Emptying with no dust and no mess

 360x370x390mm (WxLxH) 				
CAPACITY (L)	7.2	WEIGHT (KG)	8.2	
POWER CORD (M)	10.0	POWER (Volts AC/Hz)	230 / 50/60	
MOTOR (W)	620	CLEANING RANGE (M)	26.4	
SUCTION H ² O (MM)	2300	KIT (See page 11)	AS0	



Hetty HET200

- Versatile toolkit · Carpets, hard-floors, cars, stairs, DIY
- Handy on-board tool storage
- Emptying with no dust and no mess 340x360x370mm (WxLxH)

`	,	
9.0	WEIGHT (KG)	8.0
10.0	POWER (Volts AC/Hz)	230 / 50/60
620	CLEANING RANGE (M)	26.4
2300	KIT (See page 11)	AS0
	10.0 620	10.0 POWER (Volts AC/Hz) 620 CLEANING RANGE (M)



Henry Petcare HPC200 Powerful AiroBrush270 for stubborn pet

- hairs on carpets

 Compact AiroBrush140 tackles pet hairs on the
- stairs, sofa and in the car
- Odour-reducing MicroFresh Filter
 Carpets, hard-floors, cars, stairs, DIY
- Emptying with no dust and no mess 340x360x370mm (W/xLxH)

· · · · · · · · · · · · · · · · · · ·				
CAPACITY (L)	9.0	WEIGHT (KG)	8.0	
POWER CORD (M)	10.0	POWER (Volts AC/Hz)	230 / 50/60	
MOTOR (W)	620	CLEANING RANGE (M)	26.4	
SUCTION H2O (MM)	2300	KIT (See page 12)	HS0	



Henry HVR240

- · Carpets, hard-floors, cars, stairs, DIY Bumper for wall and door protection
- · Handy on-board tool storage

 Emptying with no dust and no mess 360x370x415mm (WxLxH) 					
CAPACITY (L)	9.0	WEIGHT (KG)	9.0		
POWER CORD (M)	10.0	POWER (Volts AC/Hz)	230 / 50/60		
MOTOR (W)	620	CLEANING RANGE (M)	26.4		
SUCTION H2O (MM)	2300	KIT (See page 11)	AS0		

James
11/12/00

James JVP180

 Versatile toolkit and aluminium tube set Carpets, hard-floors, cars, stairs, DIY Convenient cable replacement system Handy on-board tool storage Emptying with no dust and no mess 340x365x360mm (WxLxH) 						
CAPACITY (L)	8.0	WEIGHT (KG)	6.0			
POWER CORD (M)	10.0	POWER (Volts AC/Hz)	230 / 50/60			
MOTOR (W)	620	CLEANING BANGE (M)	26.4			

26.4

AHO





HVX200

- Powerful AiroBrush270 for carpets • Specialist Hard Floor Tool
- Carpets, hard-floors, cars, stairs, DIY
- Handy on-board tool storage
- Emptying with no dust and no mess 340x360x370mm (WxLxH)

CAPACITY (L)	9.0	WEIGHT (KG)	8.0
POWER CORD (M)	10.0	POWER (Volts AC/Hz)	230 / 50/60
MOTOR (W)	620	CLEANING RANGE (M)	26.4
SUCTION H ² O (MM)	2300	KIT (See page 12)	XS0



,	Power boost for more demanding	
,	3.5hr guick charge	

- Handy on-board tool storage
- Emptying with no dust and no mess

• 300x370x390	////// (V	VXLXN)	
	7.0		

CAPACITY (L)	7.2	WEIGHT (KG)	6.88
MOTOR (W)	250	RUNTIME 1 BATTERY (MIN) RUNTIME 2 BATTERY (MIN)	Hi 20 / Lo 30 Hi 40 / Lo 60
SUCTION H ₂ O (MM)	1200	POWER (Lithium Bat. V)	36
CHARGE TIME (HR)	3.5	KIT (See page 13)	AS29E





Henry HepaFlo Bags

5 Bag Pack 907076 (NVM-1CH) 10 Bag Pack 907075 (NVM-1CH)

Designed for Henry, by Henry Henry Bags are the perfect fit, maximising capacity and airflow, delivering peak suction.



Genuine Henry HepaFlo Bags are suitable for use with Henry, Hetty, Harry and James.

Pro Accessory Kit 909257

The Henry ProKit has been designed to provide the best possible and most convenient cleaning results from your Henry.

Includes - AiroBrush270, AiroBrush140 and Hard Floor Tool. Intended for dry use only.







HomeCare Accessories

numatic.com

1 +44 (0)1460 68480

HomeCare Accessories















907232	Trigger Valve Wand	907474	300mm Dual Scrub / Wet
601024	Extension Tube (x2)	601126	275mm Fishtail Extraction
601740	2.5m NuFlex Bayonet Hose	907235	100mm Upholstery Extract



HomeCare Accessories



CleanCare

CleanCare Performance You Can Trust from Europe's No.1

Eco ReFlo Range ProLine Contractor Range / Sa Cordless Range / Mains RucSa Steel Top Range MicroLine / Aircraft Line

- \checkmark Tough, professional-grade construction
- ✓ Powerful, long-life motors
- ✓ Huge range of accessories for every task
- \checkmark Designed, engineered and made in the U.K
- ✓ Tried and trusted from Europe's No.1 commercial cleaning equipment manufacturer

CleanCare

	16	Dry Big Capacity Vacuums	21
anitise Pro	17-18	Professional Wet Vacuums	22
ac	19	Professional Wet & Dry Vacuums	23
	20	Carpet Extraction Cleaners	23
	21	Accessories	24-25



CleanCare

Eco ReFlo Range

Made from up to 75% of the highest quality recycled plastic; equipped with our highest efficiency motor yet.

Delivering the same high-performance, high-quality and long-lasting Numatic results as always...



NEW EC0 Powe

ERP180

- High-efficiency, economical cleaning
 Sustainably engineered from up to 75% recycled plastic
- Carpets, hard-floors, cars, stairs, DIY Handy on-board tool storage
- Plugged cable
 340x365x360mm (WxLxH)

CAPACITY (L)	8.0	WEIGHT (KG)	6.0
POWER CORD (M)	10.0	POWER (Volts AC/Hz)	230 / 50/60
MOTOR (W)	420	CLEANING RANGE (M)	26.4
SUCTION H2O (MM)	1750	KIT (See page 24)	AS0



EPR170

- Equipped with our highest efficiency motor yet Carpets, hard-floors, cars, stairs, DIY
- Extra reach 12.5m cable with trouble-free cable
- rewind and additional on-board tool storage
- Plugged cable Emptying with no dust and no mess
- 360x370x390mm (WxLxH)

	`	,	
CAPACITY (L)	7.2	WEIGHT (KG)	8.1
POWER CORD (M)	12.5	POWER (Volts AC/Hz)	230 / 50/60
MOTOR (W)	420	CLEANING RANGE (M)	31.4
SUCTION H2O (MM)	1750	KIT (See page 24)	AS0



EPR170 HEPA

- Equipped with our highest efficiency motor yet
 Carpets, hard-floors, cars, stairs, DIY
 Certified HEPA13 filtration down to 0.3 microns
- at 99.97% efficiency
- Plugged cable
- Emptying with no dust and no mess • 360x370x390mm (WxLxH)

CAPACITY (L)	7.2	WEIGHT (KG)	8.3
POWER CORD (M)	12.5	POWER (Volts AC/Hz)	230 / 50/60
MOTOR (W)	420	CLEANING RANGE (M)	31.4
SUCTION H ₂ O (MM)	1750	KIT (See page 24)	AS0

Annual Energy Usage


Using our new 420W high-efficiency motor, the Eco ReFlo Range delivers professional cleaning while reducing energy usage and cost.

900W	
620W	
420W	-30%





ProLine Contractor Range



NEW NSU370 High-pressure Misting Disinfection System

Designed and specified for extended professional use by any user across all industries and environments for consistent results and long-life reliability.

9.0 WEIGH

10.0 POWE

620 CLEAN

2300 KIT (Se

Increased Productivity

A consistent dispersion pattern for reliable disinfection results and even distribution increases coverage performance and dries in under 10 minutes.

• High-pressure

High-pressure mist creates a vortex effect, reducing particle speed, displacement of pathogens and increasing coverage across surfaces and touchpoints.

Solving Cleaning Solutions

With the ability to sanitise large areas, guick-drying mist and consistent results, the NSU370 provides a simple solution to many of today's cleaning challenges.

 Performance You Can Trust Designed and engineered for extended use in commercial environments.





NSU370

- drying mist
- capacity for extended use



CleanCare



CONTRACT Choice	DRS'
	Itmatio
	109
PSP370	

- · Carpets, hard-floors, cars, stairs, DIY
- Bumper for wall and door protection · Handy on-board tool storage
- Plugged cable
 360x370x510mm (WxLxH)

IT (KG)	8.0
R (Volts AC/Hz)	230 / 50/60
IING RANGE (M)	26.4
e page 24)	AH0

	`	,	
CAPACITY (L)	15.0	WEIGHT (KG)	9.0
POWER CORD (M)	10.0	POWER (Volts AC/Hz)	230 / 50/60
MOTOR (W)	620	CLEANING RANGE (M)	26.4
SUCTION H2O (MM)	2300	KIT (See page 24)	AH0



Simple to use with high-pressure quick

 Effective results every time by every user across a wide range of environments · High-performance pump and large

CAPACITY (L)	5.0	HOSE LENGTH (M)	2.2
WEIGHT (KG)	7.2	POWER CORD (M)	10
FLOW (ML/MIN)	150	OPTIMUM SPRAY DISTANCE (CM)	100
DROPLET SIZE (MICRONS)	65-75	MAX PUMP PRESSURE (BAR/PSI)	15/217
CLEANING RANGE (M)	26.0		

*99.999% effective in inactivating / destroying pathogens when using complete NSU370 System. System comprises NSU370 Mist Unit applying TECcare Control Disinfectant Solution





NEW



PPR170

Easy replacement plugged cable system

- Bumper for wall and door protection Compact and convenient
- Emptying with no dust and no mess
 360x370x390mm (WxLxH)

CAPACITY (L)	7.2	WEIGHT (KG)	8.1
POWER CORD (M)	12.5	POWER (Volts AC/Hz)	230 / 50/60
MOTOR (W)	620	CLEANING RANGE (M)	31.4
SUCTION H2O (MM)	2300	KIT (See page 24)	AS0



PPR240

- Professional accessory kit Bumper for wall and door protection
- · Long cleaning reach
- Emptying with no dust and no mess
- Plugged cable rewind
- 360x370x415mm (WxLxH)

CAPACITY (L)	9.0	WEIGHT (KG)	9.0
POWER CORD (M)	12.5	POWER (Volts AC/Hz)	230 / 50/60
MOTOR (W)	620	CLEANING RANGE (M)	31.4
SUCTION H2O (MM)	2300	KIT (See page 24)	AS0

PPT220

- Convenient, lift-off storage caddy
- Telescopic handle for ease of transit and storage
- Large rear wheels for ease of use on stairways Plugged cable rewind
- 355x355x615mm (WxLxH)



CAPACITY (L)	9.0	WEIGHT (KG)	12.3
POWER CORD (M)	12.5	POWER (Volts AC/Hz)	230 / 50/6
MOTOR (W)	620	CLEANING RANGE (M)	31.4
SUCTION H2O (MM)	2300	KIT (See page 24)	AS0



PPR170 HEPA

- Certified HEPA13 filtration down to 0.3 microns
- at 99.97% efficiency Bumper for wall and door protection
- Compact and convenient
- Emptying with no dust and no mess
 360x370x390mm (WxLxH)



- Professional accessory kit
- Bumper for wall and door protection Long cleaning reach
- Plugged cable rewind
 360x370x510mm (WxLxH)

CAPACITY (L)	15.0	WEIGHT (KG)	10.0			
POWER CORD (M)	12.5	POWER (Volts AC/Hz)	230 / 50/60			
MOTOR (W)	620	CLEANING RANGE (M)	31.4			
SUCTION H2O (MM)	2300	KIT (See page 24)	AS0			





High-efficiency,

pleated glass

7.2 WEIGHT (KG)

2300 KIT (See page 24)

12.5 POWER (Volts AC/Hz)

620 CLEANING RANGE (M)

CAPACITY (L)

MOTOR (W)

POWER CORD (M)

SUCTION H2O (MM)

media construction.

8.3

230 / 50/60

31.4

AS0

CAPACITY (L)	15.0	WEIGHT (KG)	12.6
POWER CORD (M)	12.5	POWER (Volts AC/Hz)	230 / 50/60
MOTOR (W)	620	CLEANING RANGE (M)	31.4
SUCTION H2O (MM)	2300	KIT (See page 24)	AS0

Cordless Range





CAPACITY (L)

MOTOR (W)

WEIGHT (KG)

NEW

360x340x415mm (WxLxH)

SUCTION H₂O (MM) 1896 POWER (L

 80 min runtime and 1 hour fast charge 340x340x340mm (WxLxH) 						
CAPACITY (L)	8.0	RUNTIME (MIN)	Hi 50 / Lo 80			
MOTOR (W)	350	CHARGE TIME (HR) %	1 - 80 / 2 - 100			
SUCTION H ₂ O (MM)	1896	POWER (Lithium Bat. Volts)	36			
WEIGHT (KG)	7.7	KIT (See page 24)	AA29E			



RSB150NX

- NX300 high-power lithium battery pack
 Newly developed, high-performance digital motor
- Part of the interchangeable battery network
 80 min runtime and 1 hour fast charge
- User comfort with ergonomic harness

330x330x470mm (WxLxH)							
CAPACITY (L)	5.0	RUNTIME (MIN)	Hi 50 / Lo 80				
MOTOR (W)	350	CHARGE TIME (HR) %	1 - 80 / 2 - 100				
SUCTION H2O (MM)	1896	POWER (Lithium Bat. Volts)	36				

WEIGHT (KG) 8.2 KIT (See page 24) AA30E	l	SUCTION H2O (MM)	1896	POWER (Lithium Bat. Volts)	36
		WEIGHT (KG)	8.2	KIT (See page 24)	AA30E



NEW				NEW			Certified
INCREASE Cleaning PRODUCTIVIT	Y			INCREASE Cleaning PRODUCTIVITY	Y		HEPA13 Filtration
ENHANCED Harness RSV150 • Compact, comfortable an convenient des • Generous 5L c • Extra-long 15m • User comfort w • Emptying with	sign apacity n cable vith ergo no dust	and no mess		 Generous 5L ca 	ortable apacity 3 filtrati ency ith ergo		0
 330x330x380m CAPACITY (L) 	1m (VVXI 5.0	LXH) WEIGHT (KG)	7.4	 330x330x380mi CAPACITY (L) 	m (WxL 5.0	.xH) WEIGHT (KG)	7.8
POWER CORD (M)	15.0	POWER (Volts AC/Hz)	230 / 50/60	POWER CORD (M)	15.0	POWER (Volts AC/Hz)	230 / 50/60
MOTOR (W)	620	CLEANING RANGE (M)	32.4	MOTOR (W)	620	CLEANING RANGE (M)	32.4
SUCTION H2O (MM)	2300	KIT (See page 24)	AA30E	SUCTION H ₂ O (MM)	2300	KIT (See page 24)	AA30E







- NX300 high-power lithium battery pack
- at 99.97% efficiency
- 80 min runtime and 1-hour fast charge

User comfort with ergonomic harness 330x330x470mm (WxLxH)

CAPACITY (L)	5.0	RUNTIME (MIN)	Hi 50 / Lo 80
MOTOR (W)	350	CHARGE TIME (HR) %	1 - 80 / 2 - 100
SUCTION H ₂ O (MM)	1896	POWER (Lithium Bat. Volts)	36
WEIGHT (KG)	8.6	KIT (See page 24)	AA30E

CleanCare

· Newly developed, high-performance digital motor Part of the interchangeable battery network
80 min runtime and 1 hour fast charge Bumper for wall and door protection

9.0	RUNTIME (MIN)	Hi 50 / Lo 80
350	CHARGE TIME (HR) %	1 - 80 / 2 - 100
1896	POWER (Lithium Bat. Volts)	36
8.1	KIT (See page 24)	AA29E



Newly developed, high-performance digital motor
 Certified HEPA13 filtration down to 0.3 microns



NEW
PROFESSIONA

PBT230NX

- NX300 high-power
- lithium battery pack
- Newly developed, high-performance digital motor
- · Part of the interchangeable battery network
- 80 min runtime and 1 hour fast charge
- Convenient lift-off storage caddy
- Telescopic handle for ease of transit and storage 400x450x615mm (WxLxH)

	,	,	
CAPACITY (L)	9.0	RUNTIME (MIN)	Hi 50 / Lo 80
MOTOR (W)	350	CHARGE TIME (HR) %	1 - 80 / 2 - 100
SUCTION H2O (MM)	1896	POWER (Lithium Bat. Volts)	36
WEIGHT (KG)	10.5	KIT (See page 24)	AA29E

nafile

Numatic X-Change

The NX300 battery packs can be used across the growing Pro Cordless Range.





The Pro Harness offers enhanced operator comfort, increasing cleaning efficiency, capability and productivity, without any uncomfortable distractions.





Steel Top Range



NQS250 / NQS250B

- All-steel construction, tough and hard-wearing Blower facility and diffuser attachment (NQS250B)
- Quick and easy cable replacement

Plugged cable 355x355x395mm (WxLxH)

CAPACITY (L)	9.0	WEIGHT (KG)	10.0
POWER CORD (M)	10.0	POWER (Volts AC/Hz)	230 / 50/60
MOTOR (W)	780	CLEANING RANGE (M)	26.4
SUCTION H2O (MM)	2350	KIT (See page 24)	AS0





NVQ240 • Heavy-duty, all-steel power head

Quick and easy cable replacement

SUCTION H₂O (MM) 2350 KIT (See page 24)

Plugged cable
360x370x415mm (WxI xH)

CAPACITY (L)	9.0	WEIGHT (KG)	9.65			
POWER CORD (M)	10.0	POWER (Volts AC/Hz)	230 / 50/60			
MOTOR (W)	780	CLEANING RANGE (M)	26.4			

AS0



- Quick and easy cable replacement
- Plugged cable

• 355X355X485mm (WXLXH)						
CAPACITY (L)	15.0	WEIGHT (KG)	10.0			
POWER CORD (M)	10.0	POWER (Volts AC/Hz)	230 / 50/60			
MOTOR (W)	780	CLEANING RANGE (M)	26.4			
SUCTION H2O (MM)	2350	KIT (See page 24)	AS0			



SUCTION H₂O (MM) 2350 KIT (See page 24)

Quick and easy cable replacement
Plugged cable
355x355x485mm (WxLxH)

 355x355x485mi 	m (WxL	.xH)	
CAPACITY (L)	15.0	WEIGHT (KG)	11.35
POWER CORD (M)	10.0	POWER (Volts AC/Hz)	230 / 50/60
MOTOR (W)	780	CLEANING RANGE (M)	26.4

AS0





Choice of Blower or Diffuser System (NQS250B)



Micro HEPA Filtration	oLi		Certified HEPA13 Filtration	CLEAN ROOM Filtration		
PPH320 Certified HEPA filtration down 1 0.3 microns at 99.97% efficier Quick and easy cable replacem Emptying with dust and no me Plugged cable 355x355x465m	to ncy hent no ess rewind	xH)	5	CRQ370 • Certified HEPA filtration down t 0.3 microns at 99.97% efficier • Advanced 5-St filtration system • Quick and easy cable replacem • Conforms to ISO 14644-1 C • Emptying with • 355x355x485m	age n / hent lass 5 c no dust	and
	12.0	POWER (Volts AC/Hz)	230 / 50/60	CAPACITY (L)	10.0	PO
CAPACITY (L)		CLEANING RANGE (M)	01.4		_	_
POWER CORD (M)	12.5	GLEANING HANGE (IVI)	31.4	POWER CORD (M)	10.0	CLI
	12.5 620	MOST PENETRATING PARTICLE REF EN1822	99.950%	POWER CORD (M) MOTOR (W)	10.0 960	CLI MC PA
POWER CORD (M)	-	MOST PENETRATING				MC



Dry Big Capacity Vacuums

TOUGH Structofoam NVQ570 / NVDQ570 • Tough Structofoa construction • Directional castor for ease of mover • Quick and easy cable replacemer • 415x415x645mm	rs ment nt			TOUGH Structofoam NVQ900 / NVDQ900 • Tough Structofor construction • Pull handle for e of transit • Large rear whee provide excellen mobility • Quick and easy cable replaceme • 490x800x880mr	ase Is t	HTMATTO HTMATTO	8
	23.0	WEIGHT (KG) NVQ570	16.5	CAPACITY (L)	40.0	WEIGHT (KG) NVQ900	25.2
CAPACITY (L)					_		
CAPACITY (L) POWER CORD (M)	10.0	WEIGHT (KG) NVDQ570	18.7	POWER CORD (M)	10.0	WEIGHT (KG) NVDQ900	27.7
	10.0 960	WEIGHT (KG) NVDQ570 POWER (Volts AC/Hz)	18.7 230 / 50/60	POWER CORD (M) MOTOR (W) NVQ900	10.0 960	WEIGHT (KG) NVDQ900 POWER (Volts AC/Hz)	27.7 230 / 50/60
POWER CORD (M)							

CleanCare



d no mess

ER (Volts AC/Hz)	230 / 50/60
NING RANGE (M)	26.4
PENETRATING ICLE REF EN1822	99.950%
ee page 24)	A1





`	,	
9.0	WEIGHT (KG)	10.62
18.2	POWER (Volts AC/Hz)	110 / 400
960	CLEANING RANGE (M)	43.2
2500	KIT (See page 24)	AS4



CAPACITY (L)	15.0	WEIGHT (KG)	11.82
POWER CORD (M)	18.2	POWER (Volts AC/Hz)	110 / 400
MOTOR (W)	960	CLEANING RANGE (M)	43.2
SUCTION H2O (MM)	2500	KIT (See page 24)	AS4



Structofoam

- ✓ Incredibly tough & long-lasting
- ✓ Hard-wearing and chemical-resistant
- Exceptional strength-to-weight ratio
- / Lightweight and ergonomic structure



Cellular structure provides strength and flexibility

Professional Wet Vacuums



TOUGH Structofoam WV900 / WVD900 • Wet or dry • Easy empty tip ha • Heavy-duty Struct construction • Convenient cable replacement syste • 490x800x880mm (WxLxH)	tofoam	Rumatio		AUTO EMPTY Pump (AP only) TOUGH Structofoam WV1800DH / WVD1800DH / WVD1800AP • Wet use only • Easy emptying wir rear dump hose • Heavy-duty Struct construction • Rear Auto Pump 1 water extraction (• Convenient cable • 684x785x935mm	ith ttofo AP rep
CAPACITY (L) DRY	40.0	WEIGHT (KG) WV900	25.2	CAPACITY (L) WET	70
CAPACITY (L) WET	32.0	WEIGHT (KG) WVD900	28.0	POWER CORD (M)	10

CAPACITY (L) DRY	40.0	WEIGHT (KG) WV900	25.2
CAPACITY (L) WET	32.0	WEIGHT (KG) WVD900	28.0
POWER CORD (M)	10.0	POWER (Volts AC/Hz)	230 / 50/60
MOTOR (W) WV900	1000	CLEANING RANGE (M)	26.8
MOTOR (W) WVD900	1000x2	KIT (See page 25)	BS8
SUCTION H2O (MM)	2400		

	WV470 • Wet or dry • Compact and cap • Convenient foldin transit handle • Large rear wheels ease of movemen • 360x370x710mm	g for t		
	CAPACITY (L) DRY	27.0	WEIGHT (KG)	11.15
60	CAPACITY (L) WET	20.0	POWER (Volts AC/Hz)	230 / 50/6
	POWER CORD (M)	10.0	CLEANING RANGE (M)	26.8
	MOTOR (W)	1000	KIT (See page 25)	AA12
	SUCTION H2O (MM)	2400		

POWER CORD (M)

MOTOR (W) WVD1800DH / AP

SUCTION H2O (MM)

WEIGHT (KG) WV1800DH 31.5

MOTOR (W) WV1800DH

• Rear Auto Pump for continuous

water extraction (AP model only)

 Convenient cable replacement system 684x785x935mm (WxLxH)

1000

70.0 WEIGHT (KG) WVD1800DH

10.0 WEIGHT (KG) WVD1800AP

1000x2 CLEANING RANGE (M)

2400 KIT (See page 25)

POWER (Volts AC/Hz)

34.0

40.4

230 / 50/60

26.8

BS7

	TOUGH Structofoam WV570 / WVD570 • Wet or dry • Easy emptying • Heavy-duty Stru- construction • Convenient cabl- replacement sys • 415x415x645mm	e tem		
	CAPACITY (L) DRY	23.0	WEIGHT (KG) WV570	16.3
	CAPACITY (L) WET	15.0	WEIGHT (KG) WVD570	18.5
/60	POWER CORD (M)	10.0	POWER (Volts AC/Hz)	230 / 50/6
	MOTOR (W) WV570	1000	CLEANING RANGE (M)	26.8
	MOTOR (W) WVD570	1000x2	KIT (See page 25)	BS8

2400

SUCTION H2O (MM)

UTO EMPTY Pump (AP only

WVD2000DH /

Heavy-duty steel chassis for ease of transit

· Easy emptying with rear

· Heavy-duty Structofoam

head construction

replacement system

continuous water extraction (AP model only)

70.0 WEIGHT (KG) WVD2000AP

10.0 POWER (Volts AC/Hz)

1000x2 CLEANING RANGE (M)

2400 KIT (See page 25)

36.4

230/50/60

26.8

BS7

• 640x530x970mm (WxLxH)

WEIGHT (KG) WVD2000DH 28.9

· Rear Auto Pump for

Convenient cable

WVD2000AP

dump hose

CAPACITY (L) WET

POWER CORD (M)

MOTOR (W) WVD200DH / AP

SUCTION H₂O (MM)

Professional Wet & Dry Vacuums

TOUGH





CVD570

The unique high-efficiency, dual washable filter system in the CV range, enables the user to switch from dry to wet pick-up without the hassle of changing filters or kits.

 Wet and dry pick- Washable filter sy Heavy-duty Struction 415x415x645mm 	stem tofoam	-)	
CAPACITY (L)	13.0	WEIGHT (KG) CV570	16.3
POWER CORD (M)	10.0	WEIGHT (KG) CVD570	18.5
MOTOR (W) CV570	1000	POWER (Volts AC/Hz)	230 / 50/60
MOTOR (W) CVD570	1000x2	CLEANING RANGE (M)	26.8
SUCTION H ₂ O (MM)	2400	KIT (See page 25)	BS8

Professional Carpet Extraction Cleaners

CT370 • Wet, spray extra carpet cleaning upholstery clean and car valeting • Compact and e to store • Large rear whee ease of transit • 355x355x510m	, ning l asy els for	And the second s		CT470 • Wet, spray extra cleaning, upholi- and car valeting • Compact and e to store • Large rear whee folding handle for of transit • 358x450x710m	stery cl g asy ls and or ease	eani
CAPACITY (L) DRY	15.0	WEIGHT (KG)	11.23	CAPACITY (L) DRY	27.0	WE
CAPACITY (L) WET	9.0	POWER (Volts AC/Hz)	230 / 50/60	CAPACITY (L) WET	20.0	POV
POWER CORD (M)	10.0	CLEANING RANGE (M)	26.8	POWER CORD (M)	10.0	CLE
MOTOR (W)	1000	KIT (See page 25)	A40A	MOTOR (W)	1000	KIT
SUCTION H2O (MM)	2400			SUCTION H ₂ O (MM)	2400	





TOUGH Structofoam	tion car ery valeting tofoam em			TOUGH Structofoam CT900 / CTD90 • Wet, spray extract carpet cleaning, upholstery cleaning and car valeting • Easy emptying wit tip handle • Heavy-duty Structofoam construction • 490x800x880mm (WxLxH)	tion
CAPACITY (L) DRY	23.0	WEIGHT (KG) CT570	18.98	CAPACITY (L) DRY	40.0
CAPACITY (L) WET	15.0	WEIGHT (KG) CTD570	20.0	CAPACITY (L) WET	32.0
POWER CORD (M)	10.0	POWER (Volts AC/Hz)	230 / 50/60	POWER CORD (M)	10.0
MOTOR (W) CT570	1000	CLEANING RANGE (M)	26.8	MOTOR (W) CT900	1000
MOTOR (W) CTD570	1000x2	KIT (See page 25)	A41A	MOTOR (W) CTD900	1000x2
SUCTION H2O (MM)	2400			SUCTION H ₂ O (MM)	2400

CleanCare

Numentie



TOUGH Structofoa

CV900 / CVD900

- Wet and dry pick-up
- Washable filter system
 Heavy-duty Structofoam construction
- Convenient emptying490x800x880mm (WxLxH)

CAPACITY (L)	30.0	WEIGHT (KG) CV900	25.2
POWER CORD (M)	10.0	WEIGHT (KG) CVD900	27.7
MOTOR (W) CV900	1000	POWER (Volts AC/Hz)	230 / 50/60
MOTOR (W) CVD900	1000x2	CLEANING RANGE (M)	26.8
SUCTION H2O (MM)	2400	KIT (See page 25)	BS8



HT (KG)	14.4
ER (Volts AC/Hz)	230 / 50/60
NING RANGE (M)	26.8
ee page 25)	A40A





	WEIGHT (KG) CT900	25.28
	WEIGHT (KG) CTD900	27.78
	POWER (Volts AC/Hz)	230 / 50/60
	CLEANING RANGE (M)	26.8
2	KIT (See page 25)	A41A



CAPACITY (L) WET 15.0 WEIGHT (KG) 35.0 POWER CORD (M) 10.0 POWER (Volts AC/Hz) 230 / 50/60 MOTOR (W) 1000 CLEANING RANGE (M) 26.8 SUCTION H2O (MM) 2400 KIT (See page 25) BS27



Dry Kits





Specialised Kits

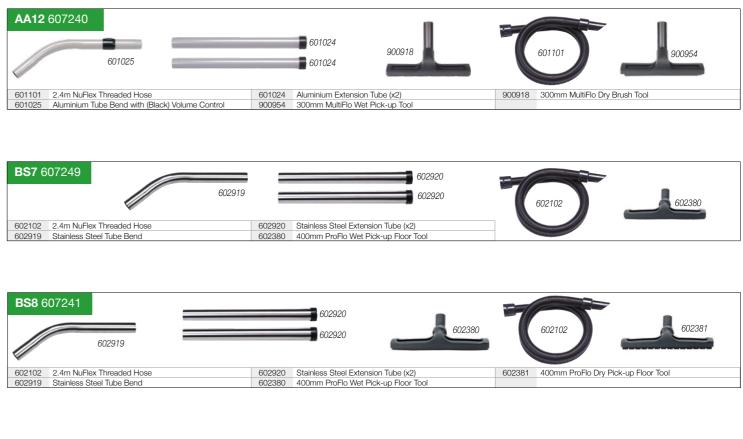



601024 903972 1.2m NuFlex RSV / RSB Threaded Hose 601024 Aluminium Extension Tube (x2) 601141 Double Taper Hose / Tool Adaptor 601051 Aluminium Tube Bend with NPC Volume Control 912358 280mm ProFlo Combination Floor Tool 601144 65mm Soft Dusting Brush





Wet Kits





BS8 6	607241		602920
	602919		602920
602102	2.4m NuFlex Threaded Hose	602920	Stainless Steel Extension
602919	Stainless Steel Tube Bend	602380	400mm ProFlo Wet Pick-

Extraction Kits

601009 601006 6 601399 4.0m CleanTec Extraction Hose 601008 Stainless Steel Extension 601009 Stainless Steel Extraction Trigger Bend Tube 601126 275mm Fishtail Extraction	A40A	607147	_	
601009 60 601399 4.0m CleanTec Extraction Hose 601008 601009 Stainless Steel Extraction Trigger Bend Tube 601126 275mm Fishtail Extraction 601126				601008
601009 Stainless Steel Extraction Trigger Bend Tube 601126 275mm Fishtail Extraction		601009		601006 601
00	601399	4.0m CleanTec Extraction Hose	601008	Stainless Steel Extension T
	601009	Stainless Steel Extraction Trigger Bend Tube	601126	275mm Fishtail Extraction
601006 Stainless Steel Lower Tool Extraction Tube 601225 100mm Upholstery Extra	601006	Stainless Steel Lower Tool Extraction Tube	601225	100mm Upholstery Extract





CleanCare



ProCare

ProCare Setting the Standard with **Advanced Filtration**

- ✓ Conforms and performs to meet safety standards
- ✓ Designed and built from 50 years of expertise
- ✓ Powerful, long-life motors
- ✓ Specialist accessories and bags for demanding environments
- ✓ Rigorous manufacturing quality assurance, ensuring only the best in filtration standards

ProCare

NuTec Industrial Range Anti-static DustCare Range TradeLine Range H-Class Range Accessories



Nute Nute	wer heac m suitab itions leaning, irt, dust	le or	ial R	a	NGC NTD2003 • Big capacity mac with TwinFlo 2-m Structofoam pow • Stainless steel co heavy-duty chass • 560x660x1145mr	otor ver head ontainer sis	with		NTT2003 • Triplex power he all-steel constru • Mounted on an heavy-duty chas demounted for a • 560x660x1075n	ction all-steel ssis, eas emptying			
CAPACITY (L)	35.0	WEIGHT (KG)	20.8		CAPACITY (L)	60.0	WEIGHT (KG)	33.0	CAPACITY (L)	60.0	WEIGHT (KG)	36.0	• H-C • TriTe
POWER CORD (M)	10.0	POWER (Volts AC/Hz)	230 / 50/60		POWER CORD (M)	10.0	POWER (Volts AC/Hz)	230 / 50/60	POWER CORD (M)	10.0	POWER (Volts AC/Hz)	230 / 50/60	● Con ● Pow
MOTOR (W)	1000x2	CLEANING RANGE (M)	26.8		MOTOR (W)	1000x2	CLEANING RANGE (M)	26.8	MOTOR (W)	1000x3	CLEANING RANGE (M)	26.8	• 355

2400 KIT (See page 31)

BA5

SUCTION H2O (MM)





2400 KIT (See page 31)

BA5

SUCTION H2O (MM)

SUCTION H2O (MM)

- specification in machine and accessories The non-conductive specification continually
- discharges the static build up during use • 510x510x960mm
- (WxLxH)

CAPACITY (L)	35.0	WEIGHT (KG)	23.0
POWER CORD (M)	8.5	POWER (Volts AC/Hz)	230 / 50/60
MOTOR (W)	960	CLEANING RANGE (M)	25.6
SUCTION H2O (MM)	2500	KIT (See page 31)	HAS



(11)(2)(1)			
CAPACITY (L)	23.0	WEIGHT (KG) NES570	18.
POWER CORD (M)	10.0	WEIGHT (KG) NED570	20
MOTOR (W) NES570	620	POWER (Volts AC/Hz)	230/5
MOTOR (W) NED570	620x2	CLEANING RANGE (M)	26
SUCTION H2O (MM)	2300	KIT (See page 31)	BB
POWER OUTLET SOCKET (OPTIONAL)	NES570A NED570A		



11111

For guidance only. Find out more at www.hse.gov.uk/construction

2400 KIT (See page 31)

BA5

27.0

29.0

26.8

BB5

Э L, M or H-Class What type of vacuum extractor do you need? Μ Pull Hand CLASS ____ CLASS General dust, mixed dust, gypsum FILE **TEM390A** M-Class Compliant - IEC/EN 60335-2-69 ____ Huge cleaning reach, with Soft / hardwood, silica, Μ 10m cable and 2.9m hose 0 . masonry, paint, plastic, Large rear wheels and extending pull handle ceramic CLASS for ease of transit 2200W Automatic power take-off _____ 400x450x1010mm (WxLxH) Η 10.8 Asbestos

18.0	WEIGHT (KG)	14.3
10.0	POWER (Volts AC/Hz)	230 / 50/60
620	CLEANING RANGE (M)	28.0
2300	KIT (See page 30)	AS10
	10.0 620	10.0 POWER (Volts AC/Hz) 620 CLEANING RANGE (M)

I-Class Range





H-Class Compliant

- HepaFlo filter bags
- · Compact and ready to go • Large rear wheels and pull handle

	•	,	
CAPACITY (L)	15.0	WEIGHT (KG)	11.0
POWER CORD (M)	10.0	POWER (Volts AC/Hz)	230 / 50/60
MOTOR (W)	960	CLEANING RANGE (M)	26.8
SUCTION H2O (MM)	2500	KIT (See page 30)	AA18

HZ390S 400x450x600mm HZ390L 400x450x1010mm (WxLxH)					
CAPACITY (L)	18.0	WEIGHT (KG)	S11.2 / L12.6		
POWER CORD (M)	10.0	POWER (Volts AC/Hz)	230 / 50/60		
MOTOR (W)	960	CLEANING RANGE (M)	26.8		
SUCTION H2O (MM)	2500	KIT (See page 30)	AA18		





- HAS750 • H13 (EN1822) Full anti-static

CAPACITY (L)	35.0	WEIGHT (KG)	23.0
POWER CORD (M)	8.5	POWER (Volts AC/Hz)	230 / 50/60
MOTOR (W)	960	CLEANING RANGE (M)	25.6
SUCTION H ₂ O (MM)	2500	KIT (See page 31)	HAS

TradeLine Range



TEL390S

- L-Class Compliant
 IEC/EN 60335-2-69 Huge cleaning reach, with
- 10m cable and 2.9m hose
- · Large rear wheels for
- ease of transit
- Tough, durable and built to last
- 400x450x600mm (WxLxH)
- CAPACITY (L) 18.0 WEIGHT (KG) POWER CORD (M) 10.0 POWER (Volts AC/Hz) 230 / 50/60 MOTOR (W) 620 CLEANING RANGE (M) 28.0

2300 KIT (See page 30)

AS10

4			D	
	∠	.0	Э)

SUCTION H2O (MM)

ProCare



Extending

HZ570 / HZD570

- H-Class Compliant IEC/EN 60335-2-69
- All-steel head construction
- Plugged easy cable replacement system
- 415x415x746mm (WxLxH)

CAPACITY (L)	23.0	WEIGHT (KG) HZ570	18.0
POWER CORD (M)	10.0	WEIGHT (KG) HZD570	20.0
MOTOR (W) HZ570	960	POWER (Volts AC/Hz)	230 / 50/60
MOTOR (W) HZD570	960x2	CLEANING RANGE (M)	26.8
SUCTION H ² O (MM)	2500	KIT (See page 30-31)	HZ570 - AA19 HZD570 - BB19

0

5





H-Class Compliant

- IEC/EN 60335-2-69
- All-steel head
- construction
- Plugged easy cable replacement system
 490x800x880mm (WxLxH)

CAPACITY (L)	40.0	WEIGHT (KG) HZ900	28.0
POWER CORD (M)	10.0	WEIGHT (KG) HZD900	30.0
MOTOR (W) HZ900	960	POWER (Volts AC/Hz)	230 / 50/60
MOTOR (W) HZD900	960x2	CLEANING RANGE (M)	26.8
SUCTION H2O (MM)	2500	KIT (See page 30-31)	HZ900 - AA20 HZD900 - BB20



HZC Cartridge All dust is safely contained within a sealed, HEPA H13 filter cartridge, so you can breathe easy. Hepa filter





AS10 908283	601146	601008 601176 900918 60143	80	601102
601008 Stainless Steel Extension Tube (x2)	601430 2	90mm FreeFlo Floor Tool	601145	150mm Upholstery Tool
601052 Stainless Steel Tube Bend with NPC Volume Control	601141 D	Double Taper Hose / Tool Adaptor	601146	150mm Slide-on Brush for Upholstery Tool
601102 2.9m NuFlex Threaded Hose	601142 24	40mm Crevice Tool	601176	Multi Size Power Tool Adaptor
900918 300mm MultiFlo Dry Brush Tool	601144 6	5mm Soft Dusting Brush		





AA18 902756 604165 604016	////-10 604015	908229 602161 601144 602159 601142	601141	601101
601101 2.4m NuFlex Threaded Hose	602159	38 / 32mm Adaptor	601917	280mm Stainless Steel Gulper / Scraper Tool (32mm)
604016 10 x (NVM-2BH) HepaFlo Dust Bags	601144	601144 65mm Soft Dusting Brush		TriTex Filter for 305mm Machine
601142 240mm Crevice Tool	908229	Roll of 10 x 120L Waste Bags (700mm x 1100mm), Grey		
602161 152mm Rubber Brush with Soft Bristles	601141	Double Taper Hose / Tool Adaptor		







BB19	607349 / BB20 607350			
	604116 604017 / 604019	90	602161	6021 02923
602102	2.4m NuFlex Threaded Hose	604144	65mm Soft Dusting Brush	
604017	10 x (NVM-3BH) HepaFlo Dust Bags (BB19 only HZD570)	908229	Roll of 10 x 120L Waste Bags (700mm x 1100mm)	, Grey
604019	10 x (NVM-4BH) HepaFlo Dust Bags (BB20 only HZD900)	602160	305mm ABS Crevice Tool	
602161	152mm Rubber Brush with Soft Bristles	602923	280mm Stainless Steel Gulper / Scraper Tool (38n	nm)





ProCare



FloorCare

FloorCare Innovative, Reliable & Effective Floorcare Solutions

TOV RUGBY

- ✓ Increase productivity with the Nu-Assist Training App
- Performance you can trust from reliable, intuitive floorcare solutions
- Engineered by our dedicated team of expert, floorcare technicians
- Extensive range of brushes and accessories for professional results, every time
- Simple to maintain and service for years of professional, trouble-free cleaning


FloorCare

34

35-36 37 37

38-39

Hurricane / NuSpeed Range
TwinTec Mains
TwinTec Battery
Compact Ride-on
Ride-on
Nu-Assist



34



Compact yet exceptionally manoeuvrable Simple controlsFully adjustable handle Cylinder Power Brush Folds flat for easy storage Picks-up forwards and backwards Fast, single handed brush / Simple controls pad changing Fully adjustable handle • 520x880x1132mm (WxLxH) 480x750x740mm (WxLxH) Brush 350m Brush 400 mr Tank 15 Capacity Tank **18** Capacity TANK CAPACITY (L) 15.0 BRUSH SPEED (RPM) 1000 TANK CAPACITY (L) BRUSH MOTOR (W) 400 NET WEIGHT (KG) BRUSH MOTOR (W) 38.0 1000 POWER (Volts AC / Hz) 230 / 50 MOTOR (W 350 CLEANING RANGE (M) DECK (MM) 42.0 BRUSH (MM) TT6650G Simple controls Simple controls · Fully adjustable handle Fully adjustable handle Tilting deck for easy Tilting deck for easy brush brush / pad change / pad change 560x935x1100mm 970x1260x1230mm (WxLxH) Brush 550 Width Brush 650 Width Tank 40 Capacity Tank 60 TANK CAPACITY (L) 40.0 PAD (MM) 500 TANK CAPACITY (L) BRUSH MOTOR (W) 1500 BRUSH SPEED (BPM) BRUSH MOTOR (W) 150 1200 NET WEIGHT (KG) 68.0 MOTOR (W DECK (MM 550 POWER (Volts AC / Hz) 230 / 50 550 CLEANING RANGE (M) 42.0 BRUSH (MM TwinTec Battery NEW





FloorCare



TT1840G

18.0	PAD (MM)	360
400	BRUSH SPEED (RPM)	150
300	NET WEIGHT (KG)	38.5
400	POWER (Volts AC / Hz)	230 / 50
400	CLEANING RANGE (M)	42.0



TANK CAPACITY (L)	40.0	PAD (MM)	400
BRUSH MOTOR (W)	1500	BRUSH SPEED (RPM)	150
MOTOR (W)	1200	NET WEIGHT (KG)	67.0
DECK (MM)	450	POWER (Volts AC / Hz)	230 / 50
BRUSH (MM)	450	CLEANING RANGE (M)	42.0



60.0	PAD (MM)	600
1500	BRUSH SPEED (RPM)	150
1200	NET WEIGHT (KG)	87.6
650	POWER (Volts AC / Hz)	230 / 50
650	CLEANING RANGE (M)	42.0





Easily fit a wide range of brushes, pads and drive boards with the handy tilting deck system, meaning less down time and more time to clean.

FloorCare







85.0	PAD (MM)	2x360
600	BRUSH SPEED (RPM)	150
400	NET WEIGHT (KG)	270.0
720	POWER (24 Volts / Ah)	4x12 / 200
2x370	RUNTIME (HRS)	5
	600 400 720	600 BRUSH SPEED (RPM) 400 NET WEIGHT (KG) 720 POWER (24 Volts / Ah)



 TCB4055 / TCB4055T Easy to use controls On-board charging Battery and hour meter Traction drive makes cleaning inclines safer & easier (Traction model only) Fully adjustable handle Tilting deck for easy brush / pad change 560x1115x1160mm (WxLxH)
Brush 550mm Tank 40L

Tenay

CIONIA7

TANK CAPACITY (L)	40.0	BRUSH SPEED (RPM)	100
BRUSH MOTOR (W)	300	NET WEIGHT (KG) 4055	129.5
NOTOR (W)	400	NET WEIGHT (KG) 4055T	139.5
RACTION DRIVE (W)	250	POWER (24 Volts / Ah)	2x12 / 10
DECK (MM)	550	RUNTIME (HRS) 4055	2.25
BRUSH (MM)	550	RUNTIME (HRS) 4055T	2.25

On-board charging Drive speed 0-6kph Anti-tip system 805x1460x1160mm (WxLxH)

Compact Ride-on

TANK CAPACITY (L)	80.0
BRUSH MOTOR (W)	600
MOTOR (W)	400
DECK (MM)	550
BRUSH (MM)	550
PAD (MM)	508
BRUSH SPEED (RPM)	150
NET WEIGHT (KG) 100 Ah	188.0
NET WEIGHT (KG) 200 Ah	200.0
POWER (24 Volts / Ah)	2x12 / 100 / 120
RUNTIME (HRS) 100Ah	2
RUNTIME (HRS) 120Ah	3

CRG8055 - 100Ah / 120Ah

Compact design
 Single brush 550mm

scrub width





Ride-on

TRG720 - 200Ah / 300Ah

- Simple operator controls
- Twin brushes 720mm scrub width
 Easy maintenance
- On-board charging
- Drive speed 0-6kph
 948x1752x1385mm (WxLxH)

TANK CAPACITY (L) 120.0 BRUSH MOTOR (W) 600 MOTOR (W 400 / 600 2-STAGE / 3 STAGE 720 DECK (MM) BRUSH (MM) 2x370 PAD (MM) 2x360 BRUSH SPEED (RPM) 150 357.0 NET WEIGHT (KG) 200 Ah 422.0 NET WEIGHT (KG) 300 Ah POWFR (24 Volts / Ah) 4x12 / 200 POWER (24 Volts / Ah) 6x12/300 RUNTIME (HRS) 200Ah 3.5 RUNTIME (HRS) 300Ah 5.5



DECK (MM) BRUSH (MM) PAD (MM)

36

MOTOR (W)

BRUSH MOTOR (W)

CRG8072 - 100Ah / 120Ah

- Compact design
 Twin brushes 720mm scrub width
- Anti-tip system
- On-board charging
- Drive speed 0-6kph
 948x1460x1160mm (WxLxH)

TANK CAPACITY (L)	80.0
BRUSH MOTOR (W)	600
MOTOR (W)	400
DECK (MM)	720
BRUSH (MM)	2x370
PAD (MM)	2x360
BRUSH SPEED (RPM)	150
NET WEIGHT (KG) 100Ah	208.0
NET WEIGHT (KG) 120Ah	220.0
POWER (24 Volts / Ah)	2x12 / 100 / 120
RUNTIME (HRS) 100Ah	2
RUNTIME (HRS) 120Ah	3





TTV678G - 300Ah / 400Ah

- Simple operator controls
- 3 adjustable brush widths (650 / 750 / 850mm)
- Easy maintenance
- On-board charging
 Drive speed 0-7kph
- 1054x1676x1425mm (WxLxH)

TANK CAPACITY (L)	120.0
BRUSH MOTOR (W)	3x400
MOTOR (W)	600
DECK (MM)	600
BRUSH (MM)	3x300
PAD (MM)	3x300
BRUSH SPEED (RPM)	50 / 100 / 150 / 200
NET WEIGHT (KG) 300Ah	620.0
NET WEIGHT (KG) 400Ah	686.0
POWER (24 Volts / Ah)	6x12/300
POWER (24 Volts / Ah)	8x12 / 400
RUNTIME (HRS) 300Ah	3.5
RUNTIME (HRS) 400Ah	4.5



Increase Cleaning Productivity

Providing training is not always straightforward and can be time-consuming, complex and costly.

The Nu-Assist App offers the benefit of online training, through a simple, versatile, and user-friendly solution, resulting in increased cleaning performance and productivity.

Multilingual Support

With Nu-Assist on-hand, you and your team have 24/7 access to multilingual training, troubleshooting and maintenance content from any mobile device, increasing cleaning productivity across the board.

HGB3045

OPERATING THE MACHINE

NING THE MACHIN

TROUBLESHOOTING

Download the App





Nu-Assist delivers multilingual training, troubleshooting and maintenance content, from one convenient App.

Visit: numatic.com/apps/nu-assist

Training and Support Around the Clock

Quick Start Guides

Don't delay and get straight to business with our quick start guides. Learn how to get your machine up and running and start achieving those high-quality cleaning results as quickly as possible.

Maintenance Video

Find out how to effectively maintain your machine in order to ensure maximum cleaning productivity, time and time again.


Troubleshooting Video

Got a problem with your machine? Get help whenever you need it with Nu-Assist. Our wide range of handy troubleshooting videos help you to identify and resolve problems quickly and easily, meaning less down time and more time to get the job done.

How it works

- 1. Scan the QR Code on the Machine
- 2. Open in App or Mobile Browser
- 3. View Quick Start Videos
- 4. Carry Out Maintenance Checklist
- 5. Complete Operator Training

Auto Product Finder loads relevant training content



Quick Start Videos



Troubleshooting and Maintenance Videos





VersaCare Raising Cleaning Standards and Productivity

ECO-Matic Range SERVO-Matic Range PRO-Matic Range Nu-Design Mopping Range

- Exceptionally tough, Structofoam construction
- Complete range of mopping systems to suit all environments
- Lockable and closed-away systems for public cleaning
- ✓ Industry colour-coding for effective infection control
- Ergonomic and stylish designs

VersaCare

42-43	Carousel Range	54
44-45	NuBag Range	55
46-49	NuKeeper Range	56-57
50-51	NuKeeper Top Tray Kits	58
52-53	Optional End Bag Frame Kits	59



ECO-Matic Trolley Range

Sustainably engineered using the highest quality recycled plastic, each model in the ECO-Matic range benefits from 100% Structofoam construction, making it tough, easy to clean, and built to last. Designed for enhanced usability, productivity and simplicity, ECO-Matic offers a choice of 6 models to suit any cleaning task or environment.



EM1

- Waste 120L / 2x70L Shelf Storage
- Castors: 4 x 100mm • 4 x Kit Options:
- SRK14 / 20 / 21 / 22
- Optional SprayMop
- Wall and Door Protection • 545x900x1000mm (WxLxH)



EM2

EM4

• Waste 2x120L / 4x70L

Castors: 4 x 100mm

Shelf Storage

• 3 x Kit Options:

SRK20 / 21 / 22

• Waste 120L / 2x70L

Castors: 4 x 100mm

SRK14 / 20 / 21 / 22

Optional SprayMop

• 4 x Kit Options:

• 2 x Deep Storage Drawers

Optional Lockable Drawers

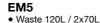
 Wall and Door Protection 545x900x1000mm (WxLxH)

- Best value cleaning system
- 100% Structofoam construction
- Assembly in under 15 minutes
- Compact and easy to store
- Industry colour-coding for effective infection control
- Environmentally sustainable, Re-Flo Technology using the highest quality recycled plastic





545x1160x1000mm (WxLxH)



- 2 x Deep Storage Drawers
- Castors: 4 x 100mm • 6 x Kit Options:
- SRK15 / 16 / 19 / 20 / 21 / 22
- Optional SprayMop
- Optional Lockable Drawers • Wall and Door Protection
- 545x1160x1000mm (WxLxH)





Wall and Door Protection

• 545x1230x1000mm (WxLxH)

Image shows EM5 Trolley with SRK16 and SRK21 Kit. Consumables for illustration purposes only.

* Stated figure represents maximum use of recycled plastic in ReFlo Janitorial range, not including kits and accessories.

VersaCare





KIT SRK14

- 1 x 18L Blue Handle Bucket, Grey C/W Dolly Mop Basket
 Used on: EM1 / EM2

KIT SRK16 / SRK16K

- Vertical Press available with Foam Insert for Flat Mops or without Foam Insert for Kentucky Mops
- 1 x 17L Red Handle Bucket, Grey
- 1 x 17L Blue Handle Bucket, Grey
 Used on: EM3 / EM5



KIT SRK15

- 1 x 34L Blue Handle Bucket, Grey C/W Dolly Mop Basket
 Used on: EM3 / EM5

KIT SRK19 Bag Frame Kit

- 1 x ReFlo Bag Frame with Fixing Screws
- 1 x ReFlo Bag Securing Frame
- 1 x Grey Lid
- C/W Colour-coded Discs Used on EM3 / EM5



- **KIT SRK20**
- Rear Wheel Assembly
 Used on: EM1 / 2 / 3 / 4 / 5 / 6



KIT SRK21

- 4 x 5L Swing Buckets
- 5L Swing Bucket Handle, Red / Blue / Green / Yellow
- Used on EM1 / 2 / 3 / 4 / 5 / 6

Eco-Matic Bag Splitter Kit

- 1 x Bag Splitter with Fixing for Dual Waste
 1 x Bag Trapper Extrusion

- C/W Bags
 C/W Roll of 70L Waste Bags C/W Colour-coded Discs
- Used on: EM1 / 2 / 3 / 4 / 5 / 6



KIT SRK22

- 2 x 10L Buckets, Grey
 10L Bucket Handle, Red / Blue
 Used on EM1 / 2 / 3 / 4 / 5 / 6







SERVO-Matic Trolley Range

The ultimate cleaning system, offering a choice of 6 base units and a wide range of kits and accessories for limitless configurations.

- Compact and Convenient
- 100% Structofoam construction
- Increase cleaning productivity with configurable design
- Industry colour-coding for effective infection control
- Environmentally sustainable, Re-Flo Technology using the highest quality recycled plastic

* Stated figure represents maximum use of recycled plastic in ReFlo Janitorial range, not including kits and accessories.





SM1405

- Waste 120L / 2 x 70L
- Optional Castor Sizes: 100 / 125 & Braked • 2 x 5L Swing Pails
- Multiple Kit Options
 570x835x970mm (WxLxH)

SMX Range



SMX1405

- Waste 120L / 2 x 70L Optional Castor Sizes: 100 / 125 & Braked
- 2 x 5L Swing Pails
- Multiple Kit Options
- Bin Surround
- 570x835x970mm (WxLxH)

Please note 100mm castors come as standard. If different castors are required, they will arrive in addition



Image shows SMX1415 with Kit SRK3 and Door Panel Option. Consumables for illustration purposes only



Mop Kits



KIT SRK0 / SRK0K Vertical Press available with / without Foam Insert • 1 x 15L Red Handle Bucket, Grey • 1 x 15L Blue Handle Bucket, Grey • Used on: SM1405 / 1415 / 1705 /

SMX1405 / 1415 / 1705



KIT SRK1 / SRK1K Vertical Press available with / without Foam Insert

- 1 x 17L Red Handle Bucket, Grey
- 1 x 17L Blue Handle Bucket, Grey
- 1 x Bucket Support Tray
 Used on: SM1405 / 1415 / 1705 / SMX1405 / 1415 / 1705

2 x MopMatic 2 Bucket, Grey
C/W Set of Colour-coded Discs



- **KIT SRK4**
- 1 x MopMatic 2 Bucket, Grey C/W Set of Colour-coded Discs
- 1 x 22L Red Handle Bucket, Grey
- 1 x Extension Tray
- C/W 2.5L Dosing Bottle
- Used on: SM1415 / 1705 / SMX1415 / 1705





- MidMop Option MMB1616
- · Vertical Press available with without Foam Insert
- 510x680x1020mm (WxLxH)
- Used on: SM1415 / 1705 / SMX1415 / 1705
- KIT SRK30 Optional Single Door and Back Panel C/W Locks and Hinges • Used on: SM1705 / SMX1705



Customisable Door Panels KIT SRK27 • Door Graphic Set No.1, Happy Cleaning **KIT SRK28** Door Graphic Set No.2, Big Ben **KIT SRK29** Door Graphic Set No.3. Sunflowers

For a personalised door panel with your logo, get in touch today to find out more.





SMX1415 • Waste 120L / 2 x 70L • Optional Castor Sizes: 100 / 125 / 200 & Braked

• 2 x 6L Buckets

Bin Surround

Divided Tray Storage

• 570x1090x1115mm (WxLxH)

Multiple Kit Options

- 570x1090x1115mm (WxLxH)



- Waste 120L / 2 x 70L
 - Optional Castor Sizes: 100 / 125 / 200 & Braked Optional Buckets: 4 x 5L or 2 x 10L

 - Storage Drawer
 Multiple Kit Options
 - 570x1325x1115mm (WxLxH)

- **SMX1705** Waste 120L / 2 x 70L Optional Castor Sizes: 100 / 125 / 200 & Braked
- Optional Buckets: 4 x 5L or 2 x 10L
- Storage Drawer Multiple Kit Options
- Bin Surround
- 570x1325x1115mm (WxLxH)





KIT SRK5

1 x Extension Tray

SMX1415 / 1705

C/W 2.5L Dosing Bottle

• Used on: SM1415 / 1705 /







VersaCare



KIT SRK2 / SRK2K

- Vertical Press available with /
- without Foam Insert • 1 x 22L Red Handle Bucket, Grey
- 1 x 22L Blue Handle Bucket, Grey
- 1 x Extension Trav
- Used on: SM1415 / 1705 / SMX1415 / 1705



KIT SRK6

- 2 x MopMatic 2 Bucket, Grey
- C/W Set of Colour-coded Discs
- 1 x 22L Red Handle Bucket, Grey, C/W Lid
- MopMatic 2 Hang-on Frame, Nutex
- 1 x Extension Tray
 C/W 2.5L Dosing Bottle
 Used on: SM1415 / 1705 /
- SMX1415 / 1705



KIT SRK3

- Speedclean Wide Press
 1 x 22L Red Handle Bucket, Grey
- 1 x 22L Blue Handle Bucket, Grey
- 1 x Extension Tray
 Used on: SM1415 / 1705 /
- SMX1415 / 1705



KIT SRK62

- Hood Set
- Lockable • Used on SM1705 / SMX1705



KIT SRK50 / 51 Optional Bin Surround Kit SRK50 Used on: SM1405 SRK51 Used on: SM1415



- Bag Splitter Kit 1 x Bag Splitter with Fixing Screws for Dual Waste C/W Roll of 70L Waste Bags C/W Colour-coded Discs

- Used on: SM1405 / 1415 / 1705 / SMX1405 / 1415 / 1705





PRO-Matic Trolley Range

The PRO-Matic range offers a 100% configurable cleaning system, increasing operator usability and productivity. With a choice of 10 base units and a wide-range of kits and accessories, no detail goes unmissed; meeting the precise requirements of any user, in any environment, for any application.

- Increase cleaning productivity with configurable design
- Structofoam and Stainless Steel construction
- Environmentally sustainable, Re-Flo Technology uses the highest quality recycled plastic
- Industry colour-coding for effective infection control
- Lockable and closed-away systems for public cleaning

Nui-Design

Bespoke Janitorial Configurable Cleaning Systems

See page 50-51

Image shows PM10 with Wet Floor Sign, SRK1S and SRK21 Kit. Consumables for illustration purposes only.



- * Stated figure represents maximum use of recycled plastic in ReFlo Janitorial range, not including kits and accessories
- PM10 Waste 120L / 2 x 70L
 Detachable Wheeled Bin Optional Castors Multiple Kit Options 580x972x1073mm (WxLxH)



580x1335x1073mm (WxLxH)





- Optional Castors
- Optional Doors
- Optional Storage Drawers
 580x972x1073mm (WxLxH)



- Optional Castors
- 580x972x1073mm (WxLxH)



Optional Storage Drawers
580x1335x1073mm (WxLxH)



Please note castors do not come as standard. Castors will need to be ordered as an addition.

Removable Bin Feature Completely detachable and

manoeuvrable swing-out bin for convenient waste removal. Colour-coding options available for effective infection control.



VersaCare

PM30

- Waste 120L / 2 x 70L Detachable Wheeled Bin
- Optional Castors
- Multiple Kit Options
- Optional Doors
 Optional Storage Drawers

• 580x1700x1073mm (WxLxH)

PM31

- Waste 120L / 2 x 70L
- Detachable Wheeled Bin
 Optional Castors
- Optional Doors
- Optional Storage Drawers
 580x1700x1073mm (WxLxH)



PM32

- Waste 2 x 120L / 4 x 70L
 Detachable Wheeled Bin
- Optional Castors
- Optional Doors
- Optional Storage Drawers
 580x1700x1073mm (WxLxH)



PRO-Matic Trolley Range

Our new addition to the PRO-Matic Range, the PM13 provides a lockable and manoeuvrable solution.

The PM13 range offers a configurable cleaning system with a choice of features to suit operator usability and productivity. Ready for anything, always on the go and on-hand wherever you need it.

- Increase cleaning productivity with configurable design
- Structofoam and Stainless Steel construction
- Environmentally sustainable, Re-Flo Technology uses the highest quality recycled plastic
- Industry colour-coding for effective infection control
- Lockable and closed-away systems for public cleaning



- PM13 Optional Castors
- Optional Doors
- Optional Storage Drawers • 580x972x1073mm (WxLxH)



- PM13 with optional:
 2 x Deep Storage Kit
 4 x Shallow Storage Kit
- 6 x Storage Box Runner Kit
- Castors: 4 x 100mm
- Lockable Doors
- 4 x 5L Buckets
- 2 x 10L Buckets
- 580x972x1073mm (WxLxH)



* Stated figure represents maximum use of recycled plastic in ReFlo Janitorial range, not including kits and accessories.

PM Range Mop Kits & Accessories



MidMop Option MMB1616 Vertical Press available with / without Foam Insert
 510x680x1020mm (WxLxH) • Used on: PM10 / 20 / 30





- KIT SRK2S / SRK2KS • Vertical Press with Stainless Steel Handle
- available with / without Foam Inser
- 1 x 22L Red Handle Bucket, Grey • 1 x 22L Blue Handle Bucket, Grey
- 1 x Extension Tray
 - Used on: PM10 / 20 / 30



- 2 x MopMatic 2 Buckets, Grey
 C/W Set of Colour-coded Discs C/W 2.5L Dosing Bottle • 1 x Extension Tray
 - Used on: PM10 / 20 / 30



Bag Splitter Kit 1 x Bag Splitter with Fixing Screws for Dual Waste
C/W Roll of 70L Waste Bags C/W Colour-coded Discs
Used on: PM Range



Customisable Door Panels KIT SRK27 Door Graphic Set No.1, Happy Cleaning **KIT SRK28** • Door Graphic Set No.2, Big Ben KIT SRK29

• Door Graphic Set No.3, Sunflowers Used on: PM Range

For a personalised door panel with your logo, get in touch today to find out more.

PM13 with optional:

• 4 x Shallow Storage Kit

• 6 x Storage Box Runner Kit

• 580x972x1073mm (WxLxH)

• 2 x Deep Storage Kit

• Castors: 4 x 100mm

- PM13 with optional:
 2 x Deep Storage Kit
- 6 x Storage Box Runner Kit

Image shows PM13 with SRK21, SRK22 Kit, 2 x Deep Storage Kit and 4 x Shallow Storage Kit and Lockable Doors.



• 4 x Shallow Storage Kit

- Castors: 4 x 100mm Lockable Doors
- 580x972x1073mm (WxLxH)





VersaCare









KIT SRK3S

- Speedclean Wide Press with Stainless Steel Handle
 1 x 22L Red Handle Bucket, Grey
 1 x 22L Blue Handle Bucket, Grey
- 1 x Extension Trav
- Used on: PM10 / 20 / 30



KIT SRK6S

- 2 x MopMatic 2 Buckets, Grey
- C/W Set of Colour-coded Discs
- C/W 2.5L Dosing Bottle
- 1 x 22L Red Handle Bucket, Grey, C/W Lid
- MopMatic 2 Hang-on Frame, Stainless Steel
- 1 x Extension Tray
- Used on: PM10 / 20 / 30



- **KIT SRK30** Optional Single Door and Back Panel C/W Locks and Hinges
- Used on: PM11 / 13 / 20 / 21 / 22/30/31/32





KIT SRK31 Optional Double Doors and 2 x Back Panels C/W Locks and Hinges Used on: PM21 / 30 / 31 / 32

KIT SRK49 Swing-out Bin • Used on: PM10 / 11 / 12 / 20 / 21 / 22 / 30 / 31 / 32







Nu-Design guides you through the product configuration process, providing a visual output and configuration breakdown at each selection. The result; a reliable, functional and innovative cleaning system that fits your needs precisely.

> Individual Environments Demand Individual Cleaning Solutions Finding a janitorial system that fits your needs completely can be a real challenge. Giving total freedom of choice to the user, Nu-Design offers the ultimate solution.

How it works

- 1. Select your trolley base and castor options
- 2. Pick storage options that meet your needs exactly
- 3. Choose your mopping system, waste options, accessories and personalisation
- 4. Submit for an itemised breakdown and quote

Compatible with desktop and mobile devices





Design

Visit: numatic.com/apps/nu-design









Poor selection and configuration lowers cleaning standards and productivity.

VersaCare

Finding a janitorial system that fits your needs completely can be a real challenge.



numatic.com



Mopping Range



Polystatic Mop PCM401

1-Piece Mop Set
C/W 50 x PolyStatic Mop Cloths

• C/W Disposable PolyStatic Mop "Gripper" Pad

PAD SIZE (MM)	400	WEIGHT (KG)	1.1
FIXING	Velcro	DIMENSIONS (MM) (H)	1400



Polystatic Mop PCM403

3-Piece Mop Set
C/W 50 x PolyStatic Mop Cloths

• C/W Disposable PolyStatic Mop "Gripper" Pad

PAD SIZE (MM)	400	WEIGHT (KG)	1.1
FIXING	Velcro	DIMENSIONS (MM) (H)	1400



Polystatic Mop PCT400

Telescopic Mop Set
C/W 50 x PolyStatic Mop Cloths

C/W Disposable PolyStatic Mop "Gripper" Pad

PAD SIZE (MM)	400	WEIGHT (KG)	1.1
FIXING	Velcro	DIMENSIONS (MM) (H)	1400




DTK12G Wing Mop Pump Action Set

- C/W 1 x BluTec Microfibre Pocket Mop
 Suitable for Vertical Press, Wide Press and MopMatic
- Pocket Fixing
- Pad size 400mm

DTK13G Wing Mop Pump Action Set • C/W 1 x BluTec Microfibre Hang-on Mop • Suitable for Vertical Press, Wide Press and MopMatic

 Hang-on Fixing Pad size 400mm



VersaCare





· Vertical Press available with / without Foam Insert

18

12

28

15

10

CASTOR SIZE (MM)	4 x 75
PRESS	Vertical





- PolyStatic Mop Dusters
 Pack of 50 x PolyStatic Mop Cloths (White / Red / Blue / Green / Yellow)
- Carton of 400 x PolyStatic Mop Cloths, (8 x 50) (White / Red / Blue / Green / Yellow) • C/W 2 x "Gripper" Pads



MMB1616

- Optional Mop Kits -DTK1 / DTK2 / DTK3 / DTK12G / DTK13G
- Vertical Press available with / without Foam Insert
- Optional Handle
 510x680x1020mm (WxLxH)

CAPACITY CLEAN (L)	16	CASTOR SIZE (MM)	4 x 75
CAPACITY DIRTY (L)	16	PRESS	Vertical



· Vertical Press available with / without Foam Insert

4 x 75
Vertical
30









- (WxLxH)

NBT200R

- Bag Capacity 2 x 100L
 Castors 4 x 75mm
- 580x780x860mm
- (WxLxH)





NX1002

- Bag Capacity 2 x 100L
 Castors 4 x 75mm
- 460x760x960mm (WxLxH)







NuKeeper Range Reft



- Castors 4 x 100mm
 582x998x1026mm (WxLxH)



Bag Capacity 2 x 100L
Low Level (LL)
1 x Storage Shelf

- Castors 4 x 100mm
 582x1420x1026mm (WxLxH)

• 582x1361x1352mm (WxLxH)



- Bag Capacity 100L
 Full Height
 2 x Storage Shelves

- Castors 4 x 100mm
 582x998x1352mm (WxLxH)



Low Level (LL)
1 x Twin Storage Shelf

- Castors 4 x 100mm
 582x940x1026mm (WxLxH)



NKT1LLR Bag Capacity 1 x 100L
 Low Level (LL) • 1 x Twin Storage Shelf

- Castors 4 x 100mm
 582x1361x1026mm (WxLxH)



- Bag Capacity 2 x 100L
 Full Height
 2 x Storage Shelves
 Castors 4 x 100mm
- 582x1420x1352mm (WxLxH)





NKU30RFF Flexi-Front (FF) 1 x Twin Storage Shelf
Castors 4 x 200mm All-Terrain Wheels 667x1116x1205mm (WxLxH)



- NKU30RHF • Hard-Front (HF) Lockable
 Space Saving Bi-fold Doors
 Castors 4 x 200mm All-Terrain Wheels
- 667x1116x1205mm (WxLxH)



NKT0R Full Height
2 x Twin Storage Shelves Castors 4 x 100mm • 582x940x1352mm (WxLxH)



• 582x1783x1352mm (WxLxH)





- Space Saving Bi-fold Doors
 Castors 4 x 200mm All-Terrain Wheels 667x1532x1205mm (WxLxH)

VersaCare





NKT2LLR

- Bag Capacity 2 x 100L
 Low Level (LL)
- 1 x Twin Storage Shelf Castors 4 x 100mm
- 582x1783x1026mm (WxLxH)





NKU31RFF

- Bag Capacity 1 x 100L
 Flexi-Front (FF)
 1 x Twin Storage Shelf

- Castors 4 x 200mm All-Terrain Wheels
- 667x1532x1205mm (WxLxH)

NuKeeper Top Tray Kits



NKA1 1 x Tray with Lid
1 x Tray with Divisions and Lid
1 x Half Tray



2 x Tray with Divisions and Lid
1 x Half Tray



NKA3 • 2 x Tray with Lid • 1 x Half Tray

Optional End Bag Frame Kits






NKA4 1 x Tray
1 x Tray with Divisions
1 x Half Tray



NKA5 • 2 x Tray • 1 x Half Tray



NKA6 2 x Tray with Divisions
1 x Half Tray



NKA7R • 1 x Hood Set 1 x Half Tray



NKA8R • 2 x Hood Set • 1 x Half Tray

NKA11R 1 x Hood Set



NKA9R 1 x Hood Set 1 x Tray with Lid
1 x Half Tray



NKA10R 1 x Hood Set 1 x Tray with Divisions and Lid
1 x Half Tray

Please note the ReFlo Technology base shown is part of the trolley and not part of the NuKeeper Top Tray Kits.









NKA120R Optional End Kit SprayMop Tray Kit, Black All NKS / NKT / NKU Models

NKA130UR Optional End Kit 30 Litre Waste Bin Kit, Black All NKS / NKT / NKU Models



VersaCare



• Waste 1 x 120L

 Optional Moulded Full Waste Bag Extension Kit C/W 3 Piece Lid Set, Black





NKA140PR

 Waste 1 x 120L Optional Moulded Full Waste Bag Extension Kit C/W iPad / Tablet Storage Lid Set, Black

NKA112UR

 Optional End Kit Twin End Full Tray Kit, Black All NKS / NKT / NKU Models









Head Office Numatic International Limited Chard, Somerset TA20 2GB UNITED KINGDOM

Tel: 01460 68600 numatic.com

Numatic International S.A.S 13/17 rue du Valengelier EAE la Tuilerie, 77500 Chelles FRANCE

Tel: 01 64 72 61 61 numatic.fr

Numatic International Schweiz AG. Sihlbruggstrasse 3A 6340 Baar SCHWEIZ

Tel: 041 768 07 60 numatic.ch

Numatic International SLU La Forja, 41, 08840 Viladecans, Barcelona SPAIN

Tel: 34 936 472 222 numatic.es Numatic International (Pty.) Ltd. 16th & Pharmaceutical Roads Midrand, Gauteng, S.A. 1685 SOUTH AFRICA Tel: 0861 686 284 numatic.co.za

Numatic International ULDA Rua da Boa Viagem, 177 4470 - 210 Moreira Maia PORTUGAL

Tel: 351 220 047 700 numatic.pt Numatic International GMBH Fränkische Straße 15-19, 30455 Hannover DEUTSCHLAND Tel: 05 11 98 42 16 0 numatic.de 5

Numatic International BV Vennootsweg 15 2404 CG, Alphen aan den Rijn NEDERLAND

Tel: 0172 467 999 numatic.nl



©Numatic International Limited 2021. Specification subject to change without prior notice. 913649 H1 2021 (V2)